

PN4303

N-Channel General Purpose Amplifier

- This device is designed primarily for low level audio and general purpose applications with high impedance signal sources.
- Sourced from process 52.



1. Drain 2. Source 3. Gate

Absolute Maximum Ratings* T_a=25°C unless otherwise noted

Symbol	Parameter	Ratings	Units
V_{DG}	Drain-Gate Voltage	30	V
V _{GS}	Gate-Source Voltage	-30	V
I _{GF}	Forward Gate Current	50	mA
T _J , T _{STG}	Operating and Storage Junction Temperature Range	-55 ~ 150	°C

^{*} This ratings are limiting values above which the serviceability of any semiconductor device may be impaired.

- These rating are based on a maximum junction temperature of 150 degrees C.
 These are steady limits. The factory should be consulted on applications involving pulsed or low duty cycle operations.

Electrical Characteristics T_a=25°C unless otherwise noted

Parameter	Test Condition	Min.	Max.	Units
Off Characteristics				
Gate-Source Breakdwon Voltage	$I_G = -1.0 \mu A, V_{DS} = 0$	-30		V
Gate Reverse Current	$V_{GS} = -10V, V_{DS} = 0$		-1.0	nA
Gate-Source Cutoff Voltage	V _{DS} = 20V, I _D = 1.0nA		-6.0	V
On Characteristics				
Zero-Gate Voltage Drain Current *	$V_{DS} = -15V, V_{GS} = 0$	4.0	10	mA
	teristics Gate-Source Breakdwon Voltage Gate Reverse Current Gate-Source Cutoff Voltage teristics	teristics Gate-Source Breakdwon Voltage $I_G = -1.0\mu A, V_{DS} = 0$ Gate Reverse Current $V_{GS} = -10V, V_{DS} = 0$ Gate-Source Cutoff Voltage $V_{DS} = 20V, I_D = 1.0nA$ teristics	teristics Gate-Source Breakdwon Voltage $I_G = -1.0\mu A, V_{DS} = 0$ -30 Gate Reverse Current $V_{GS} = -10V, V_{DS} = 0$ Gate-Source Cutoff Voltage $V_{DS} = 20V, I_D = 1.0nA$ teristics	

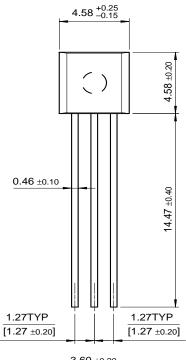
Thermal Characteristics T_a=25°C unless otherwise noted

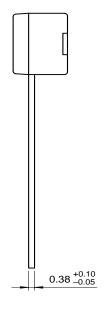
Symbol	Parameter	Max.	Units
P _D	Total Device Dissipation	625	mW
	Derate above 25°C	5.0	mW/°C
$R_{\theta JC}$	Thermal Resistance, Junction to Case	125	°C/W
$R_{\theta JA}$	Thermal Resistance, Junction to Ambient	357	°C/W

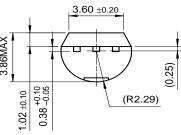
©2004 Fairchild Semiconductor Corporation

Package Dimensions

TO-92







TRADEMARKS

The following are registered and unregistered trademarks Fairchild Semiconductor owns or is authorized to use and is not intended to be an exhaustive list of all such trademarks.

$ACEx^{TM}$	FACT Quiet Series™	ImpliedDisconnect™	PACMAN™	SPM™
ActiveArray™	FAST®	ISOPLANAR™	POPTM	Stealth™
Bottomless™	FASTr™	LittleFET™	Power247™	SuperFET™
CoolFET™	FPS™	$MICROCOUPLER^{TM}$	PowerSaver™	SuperSOT™-3
CROSSVOLT™	FRFET™	MicroFET™	PowerTrench®	SuperSOT™-6
DOME™	GlobalOptoisolator™	MicroPak™	QFET®	SuperSOT™-8
EcoSPARK™	GTO™ .	MICROWIRE™	QS™	SyncFET™
E ² CMOS TM	HiSeC™	MSX TM	QT Optoelectronics™	TinyLogic [®]
EnSigna™	I ² C TM	MSXPro™	Quiet Series™	TINYOPTO™
FACT™	i-Lo™	OCX^{TM}	RapidConfigure™	TruTranslation™
Across the boar	d. Around the world.™	OCXPro™	RapidConnect™	UHC™
The Power Fran		OPTOLOGIC®	SILENT SWITCHER®	UltraFET®
Programmable A		OPTOPLANAR™	SMART START™	VCX TM

DISCLAIMER

FAIRCHILD SEMICONDUCTOR RESERVES THE RIGHT TO MAKE CHANGES WITHOUT FURTHER NOTICE TO ANY PRODUCTS HEREIN TO IMPROVE RELIABILITY, FUNCTION OR DESIGN. FAIRCHILD DOES NOT ASSUME ANY LIABILITY ARISING OUT OF THE APPLICATION OR USE OF ANY PRODUCT OR CIRCUIT DESCRIBED HEREIN; NEITHER DOES IT CONVEY ANY LICENSE UNDER ITS PATENT RIGHTS, NOR THE RIGHTS OF OTHERS.

LIFE SUPPORT POLICY

FAIRCHILD'S PRODUCTS ARE NOT AUTHORIZED FOR USE AS CRITICAL COMPONENTS IN LIFE SUPPORT DEVICES OR SYSTEMS WITHOUT THE EXPRESS WRITTEN APPROVAL OF FAIRCHILD SEMICONDUCTOR CORPORATION. As used herein:

- 1. Life support devices or systems are devices or systems which, (a) are intended for surgical implant into the body, or (b) support or sustain life, or (c) whose failure to perform when properly used in accordance with instructions for use provided in the labeling, can be reasonably expected to result in significant injury to the
- 2. A critical component is any component of a life support device or system whose failure to perform can be reasonably expected to cause the failure of the life support device or system, or to affect its safety or effectiveness.

PRODUCT STATUS DEFINITIONS

Definition of Terms

Datasheet Identification	Product Status	Definition
Advance Information	Formative or In Design	This datasheet contains the design specifications for product development. Specifications may change in any manner without notice.
Preliminary	First Production	This datasheet contains preliminary data, and supplementary data will be published at a later date. Fairchild Semiconductor reserves the right to make changes at any time without notice in order to improve design.
No Identification Needed	Full Production	This datasheet contains final specifications. Fairchild Semiconductor reserves the right to make changes at any time without notice in order to improve design.
Obsolete	Not In Production	This datasheet contains specifications on a product that has been discontinued by Fairchild semiconductor. The datasheet is printed for reference information only.